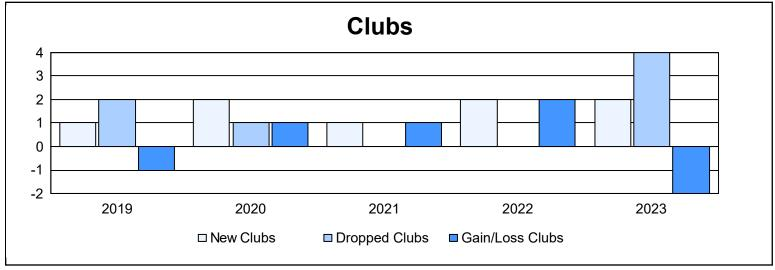
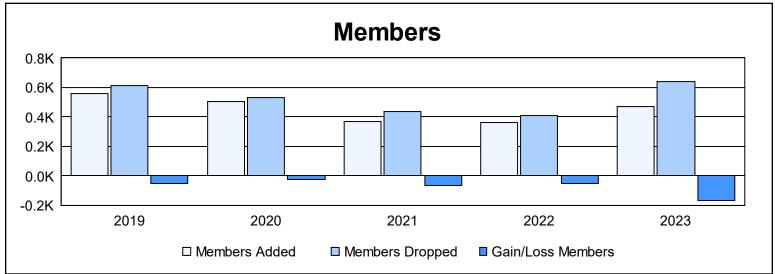
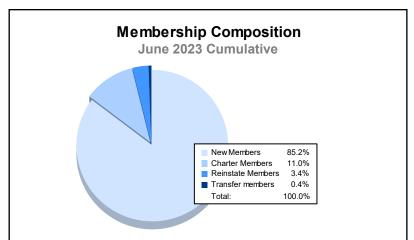
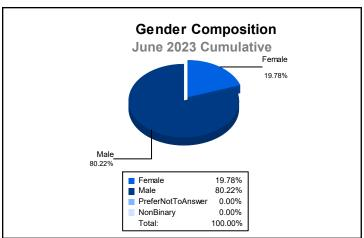
District 356 D As of June 2023 Cumulative

Year	New Clubs	Dropped Clubs	Gain/ Loss Clubs	New Members	Charter Members	Reinstate Members	Transfer Members	Total Member Added	Total Members Dropped	Gain/ Loss Members
2018-2019	1	2	-1	512	31	16	3	562	612	-50
2019-2020	2	1	1	400	89	10	6	505	532	-27
2020-2021	1	0	1	324	27	18	2	371	436	-65
2021-2022	2	0	2	277	66	15	1	359	410	-51
2022-2023	2	4	-2	403	52	16	2	473	642	-169
Average	2	1	0	383	53	15	3	454	526	-72









MBR0065 Page 2 of 2 5/10/2024 0:27:34PM